

30" Wine Storage

Better wine storage conditions for the bottle ultimately means better enjoyment in the glass. Model WS-30 is our largest wine storage unit with a capacity of 147 (750 ml) bottles. Two independent storage zones maintain the temperature and humidity that wine - and wine lovers - require. Model WS-30 is available in framed, overlay, flush inset and stainless steel design options.



FEATURES

- Four design options: framed, overlay, flush inset and stainless steel.
- Built-in design allows for dual installation with built-in unit.
- Full-size wine storage with individual temperature control of two separate compartments.
- Maintains ideal storing and serving temperature for all wines, humidity and UV protection.
- Temperature zones range from 38°F to 65°F.
- Full-view, UV-resistant glass door-high altitude glass available.
- Illuminated touch control panel.
- Discreet interior lighting.
- Wine shelves accommodate 750 ml bottles, half-bottles and magnums.
- Roller-glide wine shelves with natural cherrywood facing have three-quarter extension for easy access.
- Illuminated display shelf for prized bottles of wine.
- Can be connected to home security
- Star-K compliant with installation of a harness kit.

MODEL OPTIONS	WS-30/O	WS-30/S/TH	WS-30/S/PH
Design	Overlay/Framed/Flush Inset	Stainless	Stainless
Grille	Panel	Stainless	Stainless
Handle	*	Tubular	Pro

^{*}Handle not included to allow for design flexibility.

ACCESSORIES

- Grilles for 83" or 88" finished height (84" is standard).
- Flush inset and dual flush inset panels in stainless steel with tubular or pro handles.
- Dual installation kits with and without dual wide grille-84" finished height.
- Side panels in white and stainless steel.
- Stainless steel kickplate.
- Framed grille insert and full-length handles.
- Stainless steel tubular and pro handles.
- UL approved door lock.
- 90° door stop.

Accessories are available through your Sub-Zero dealer. For local dealer information, visit the find a showroom section of our website, subzero.com.



ENEMIES OF WINE

Heat - Two independent storage zones can be set in a range of 38°F to 65°F, with one-degree digital accuracy.

Light - UV resistant bronze tinted glass shields wines from harmful rays.

Humidity - Dual evaporators, one for each storage zone, maintain steady, moderate humidity.

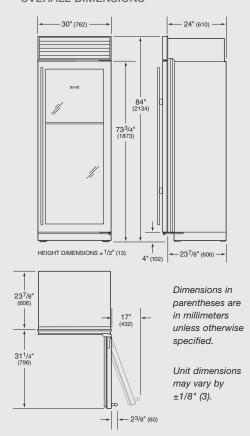
Vibration - Sub-Zero's quiet compressor lets wines rest undisturbed. Shelves glide out smoothly, providing access without agitating

For additional information on the enemies of wine, visit www.subzerowine.com.





OVERALL DIMENSIONS



SPECIFICATIONS

Overall Dimensions	30"W x 84"H x 24"D	
Door Clearance	Standard 31 ¹ / ₄ " Flush Inset 31 ³ / ₄ "	
Wine Storage Capacity	147 bottles*	
Opening Width Flush Inset Width	29 ¹ / ₂ " 32"	
Opening Height Flush Inset Height	83 ³ / ₄ " 84"	
Opening Depth Flush Inset Depth	24" 26 ³ / ₁₆ "	
Electrical Requirements	115 V AC, 60 Hz 15 amp circuit	
Shipping Weight	445 lbs	
*750 ml bottles.		

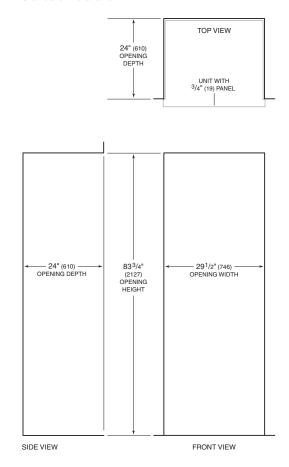
INSTALLATION NOTES

For overlay models, you will be adding a door panel for a custom look. Overlay models allow you to match surrounding cabinetry hardware, and the panel grille accepts a custom panel insert.

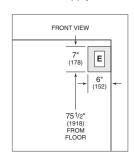
Complete installation specifications, including panel sizes, can be found on our website, subzero.com/specs.

INSTALLATION SPECIFICATIONS

Standard Installation



Location of Electrical Supply



Flush Inset Installation

